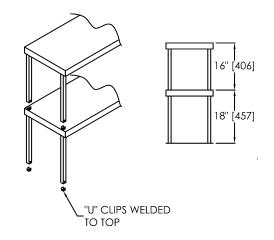


Custom Design Accessories - Overshelving

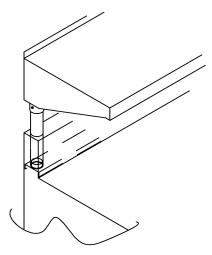
Standard Deck-Mounted Overshelf

Constructed of die-formed 16 gauge stainless steel (14 gauge is optional). Supported with stainless tubular uprights.



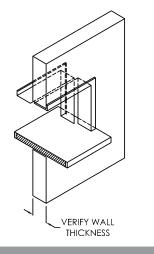
Cantilevered Mounted Overshelf

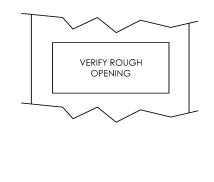
Constructed of die-formed 16 gauge stainless steel (14 gauge is optional). Supported with 1 5/8" stainless tubular uprights.



Pass-thru Overshelf

Model # 11069 - Constructed of 16 gauge stainless steel with solid core shelf. Provided with two piece telescoping frame. 18" to 24" widths available on shelf. Frame adjusts for 4 1/2" to 10" wall thickness.





1055 Mendell Davis Drive, Jackson, MS 39272 888-994-7636, unifiedbrands.net

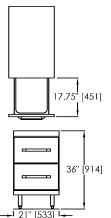
Randell Custom, Page 34 the time Revised 09/04

Information contained in this document is known to be current and accurate at the time of printing/creation. Unified Brands recommends referencing our product line websites, unifiedbrands.net, for the most updated product information and specifications.

The Randell Patented Drawer Cartridge System!


A fully welded, unitized drawer cartridge assembly with a quick release that allows the refrigerated drawers to be easily removed for cleaning.

- · Fully welded 14 gauge unitized Drawer Cartridge assembly.
- 14 gauge drawer tracks on 1 5/8" heavy duty stainless steel bearings.
- . Heavy duty full extension tracks to accommodate 12" x 20" x 4" deep pans, two per drawer. Pans by others.
- · Quick release allows drawers and liners to be removed without tools.
- · Self-closing drawers with stainless steel drawer fronts & easy to grasp drawer handles.



Model C11043-21

pan per drawer.





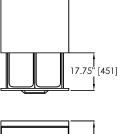
Model C11043-24 Fits standard 24" refrigerated sec-Fits standard 21" refrigerated sections. Available in 29" or 33" deep tions. Available in 29" or 33" deep bases. 33" deep model supplied bases. 33" deep model supplied with (1) 12" x 20" x 6" dp. plastic with (1) 12" x 20" x 6" dp. plastic pan per drawer.

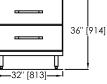




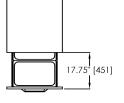
Model C11043-27TE Increases standard 24" refrigerated section 3" to 27" - 33" deep bases only. Supplied with (2) 12" x 20" x 4" dp. plastic pans per drawer.

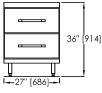
Note:Unit body height is modified to accept (3) tiers of drawers.



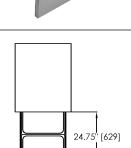


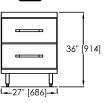
Model C11043-32 Increases standard 24" refrigerated section 8" to 32" - 29" or 33" deep bases. Supplied with (2) 12" x 20" x 6" dp. plastic pans per drawer.



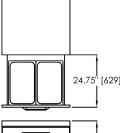


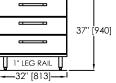
Model C11043-27 Increases standard 24" refrigerated section 3" to 27". - 29" or 33" deep bases. Supplied with (2) 12" x 20" x 6" dp. plastic pans per drawer.





Model C11043-27E Increases standard 24" refrigerated section 3" to 27" - 33" deep bases only. Supplied with (2) 12" x 20" x 6" dp. plastic pans per drawer.





Model C11043-32TE Increases standard 24" refrigerated section 8" to 32" - 29" or 33" deep bases. Supplied with (2) 12" x 20" x 4" dp. plastic pans per drawer.





Randell, Unified Brands 888-994-7636, unifiedbrands.net Information contained in this document is known to be current and accurate at the time of printing/creation. Unified Brands recommends referencing our product line websites, unifiedbrands.net, for the most updated product information and specifications.

24.75" [629]

36" [914]

-32" [813]

Model C11043-32E

per drawer.

Increases standard 24" refriger-

ated section 8" to 32" - 29" or

33" deep bases. Supplied with (2)

12" x 20" x 6" dp. plastic pans

